

# COMMUNITY HEALTH CENTERS AT A GLANCE 2018

Health Center Patient Demographics, All Counties\* Served

### 271,958 Patients Served in 2018

41,655 - Patients with hypertension

32,858 - Patients with mental health diagnosis

26.273 - Patients with diabetes

11.444 - Patients with asthma

6.931 - Patients who are homeless

5,494 - Prenatal patients

804 - Patients with HIV

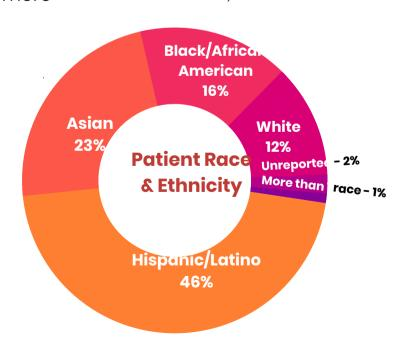
### 1,216,278 Patient visits in 2018

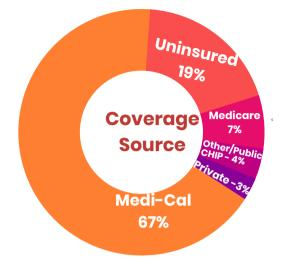
762,372 - Medical visits

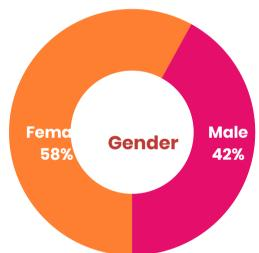
212,864 - Dental visits

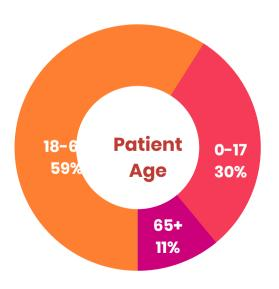
88,826 - Behavioral visits

Top 6 cities served	#Patients
Oakland	75,556
Richmond	18,101
Berkeley	18,101
Hayward	17,912
Fremont	13,102
Livermore	5,623









\*Alameda, Contra Costa, San Francisco, Solano



## COMMUNITY HEALTH CENTERS AT A GLANCE 2017

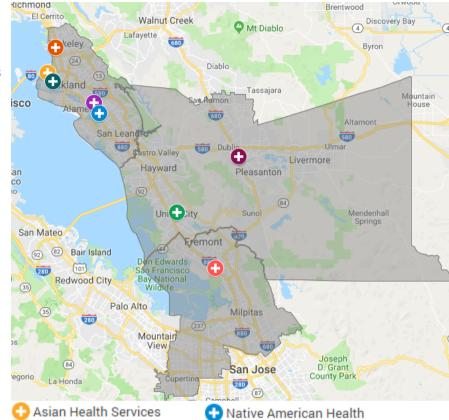
## Health Center Patient Demographics, All Counties\* Served

#### **About Us:**

Alameda Health Consortium represents 8 community health centers throughout urban and rural areas of Alameda, Contra Costa, Solano and San Francisco, with more than 95 locations

## **Mission Statement:**

The Alameda Health Consortium is the regional association of community health centers that work together and support the involvement of our communities in achieving comprehensive, accessible health care and improved outcomes for everyone in Alameda County, California.









Axis Community Health

🚹 LifeLong Medical Care

🚹 La Clinica



🚹 Tiburcio Vasquez Health Center

🔁 Tri-City Health Center

🕀 West Oakland Health









\*Alameda, Contra Costa, San Francisco, Solano