
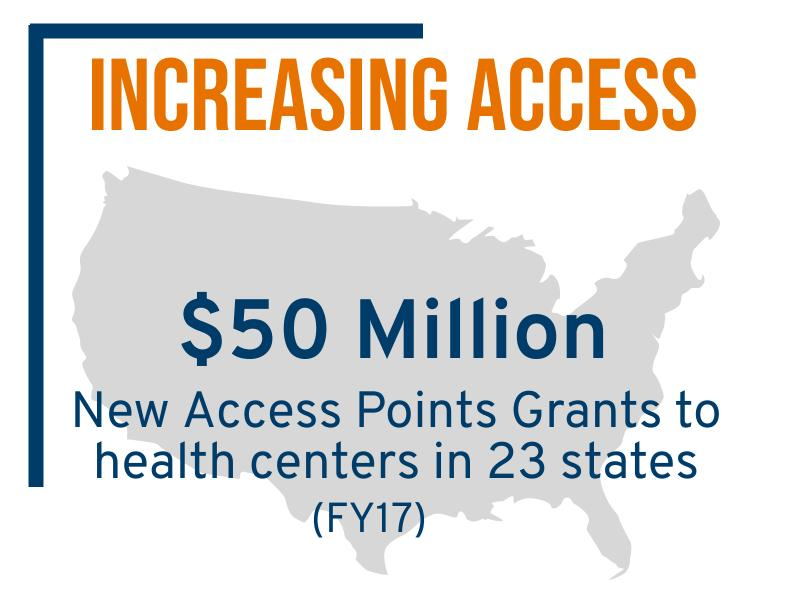


What Does Health Center **Program Funding Support?** February 2019

As a direct result of bipartisan Congressional investments in the Health Center Program, also known as Section 330 funding, America's health centers serve 28 million patients¹ who have the greatest difficulty accessing health care, including:



Congress most recently invested \$5.6 billion into the Health Center Program. In addition to supporting ongoing access to care in 11,000 communities, below are a few examples of how these federal grant dollars are improving health care:



EXPANDING SERVICES

\$352 Million

Substance Use Disorder & Mental Health Services Grants to 1,232 health centers (FY18)

IMPROVING QUALITY

\$125 Million

Quality Improvement Awards to 1,352 health centers (FY18)

From 2016 to 2017, health centers:



Opened 600 new sites across the nation

In 2017, health centers:



Provided 5.7 million visits for substance use disorders


In 2017:

83% of health centers improved at least 1 clinical quality measure by $\geq 10\%^2$ $\bullet \bullet \bullet$





Served 1.3 million additional patients



Added 16,000 medical, administration, and support staff



Helped 65,000 patients with opioid use disorder through Medication-**Assisted Treatment (MAT)**



@nachc

92% of health centers met or exceeded at least 1 Healthy People 2020 goal³

NACHC

Unless otherwise noted, all information is attributable to the 2017 Uniform Data System (UDS), Bureau of Primary Health Care, HRSA, DHHS. Based on calendar year and does not necessarily align with grant reporting periods (in fiscal years). UDS data are meant to generalize services rendered and outcomes from programs supported by Health Center Program 330 funding, and often include other revenue sources in addition to Section 330 funds. For more detail on spending outcomes, contact the Bureau of Primary Health Care, HRSA, DHHS. Visits for substance use disorders include diagnoses related to drug, alcohol, and tobacco use disorders. (1) NACHC estimates based on 2017 Uniform Data System data on federally-funded and look-alike health centers, estimates for patient growth, and national data sources. (2) Bureau of Primary Health Care. Improvement Awards Technical Assistance Webinar. September 13, Fiscal Year 2018 Quality Retrieved Jan 22, 2019 from 2018. bphc.hrsa.gov/programopportunities/fundingopportunities/quality. (3) NACHC 2019. Community Health Center Chartbook. Note: Healthy People 2020 goals are based on national health objectives to identify and reduce the most significant, preventable threats to health and are tracked by the Centers for Disease Control and Prevention.

www.nachc.org

National Association of Community Health Centers (\mathbf{C}) February 2019