

# COMMUNITY HEALTH CENTERS AT A GLANCE 2017

Health Center Patient Demographics, All Counties\* Served

#### 263,084 Patients Served in 2017

41,476 - Patients with hypertension

41,308 - Patients with mental health diagnosis

27, 015 - Patients with diabetes

12.316 - Patients with asthma

6.911 - Patients who are homeless

6,629 - Prenatal patients

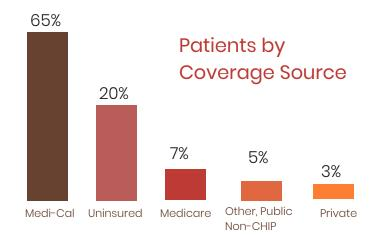
984 - Patients with HIV

### 1,225,508 Patient visits in 2017

758,892 - Medical visits

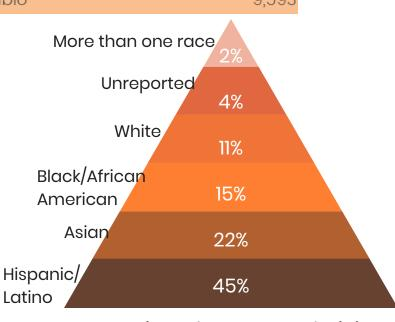
211,160 - Dental visits

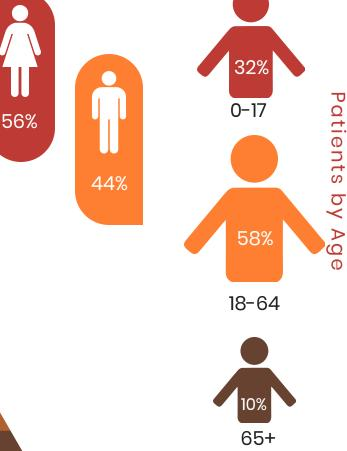
103,836 - Behavioral visits



## Patients by Gender







Patients by Race & Ethnicity

\*Alameda, Contra Costa, San Francisco, Solano



# **COMMUNITY HEALTH CENTERS** AT A GLANCE 2017

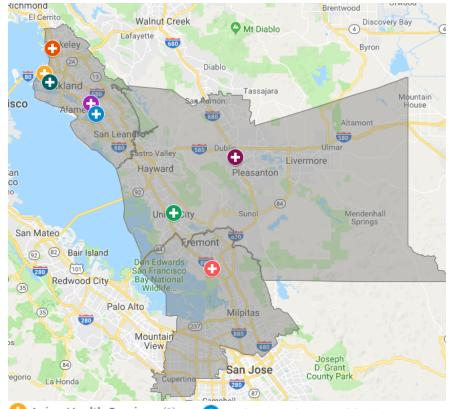
Health Center Patient Demographics, All Counties\* Served

#### **About Us:**

Alameda Health Consortium represents 8 community health centers throughout urban and rural areas of Alameda, Contra Costa, Solano and San Francisco, with more than 90 locations

#### **Mission Statement:**

The Alameda Health Consortium is the regional association of community health centers that work together and support the involvement of our communities in achieving comprehensive, accessible health care and improved outcomes for everyone in Alameda County, California.



- 🛟 Asian Health Services (1)
- Axis Community Health (1)
- 🚹 La Clinica (1)
- LifeLong Medical Care (1)
- 🚹 Native American Health (1)
- Tiburcio Vasquez Health Cen... (1)
- Tri-City Health Center (1)
- 🔂 West Oakland Health (1)

















\*Alameda, Contra Costa, San Francisco, Solano