

# NATIVE AMERICAN HEALTH CENTER AT A GLANCE

## Health Center Patient Demographics

#### **Mission Statement:**


To provide comprehensive services to improve the health and wellbeing of American Indians, Alaska Natives, and residents of the surrounding communities, with respect for cultural and linguistic differences.

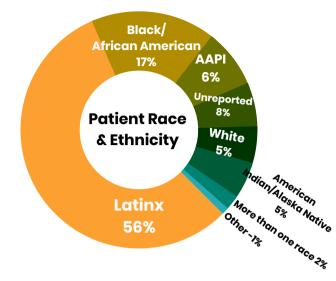
### 12 Clinic Sites

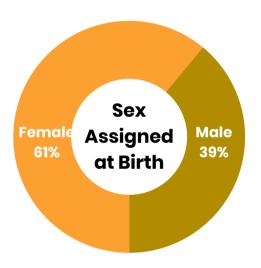


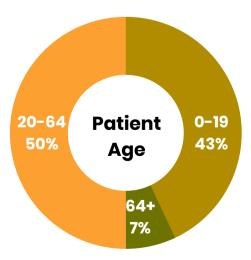


## 7,168 Patients Served in 2021









Native American Health Center is a member of the Alameda Health Consortium and Community Health Center Network



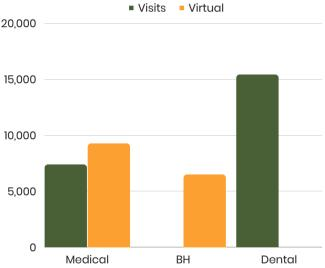
# NATIVE AMERICAN HEALTH CENTER AT A GLANCE

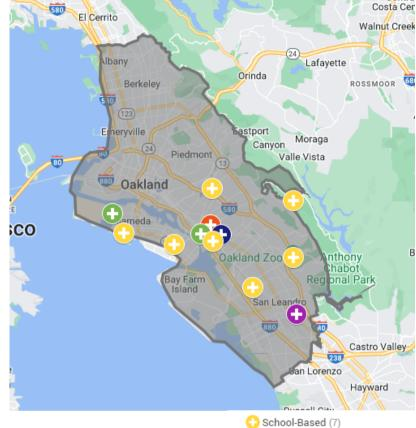
## Health Center Patient Demographics

#### **Visits:**

In 2021 Native American Health Center provided more than 43,436 patient visits. Many of these visits addressed complex medical and behavioral needs, with patients accessing care an average of 6 visits in the year for a range of services, including: medical, dental, mental health, community health education and other patient services.

### 38,548 Patient Visits in 2021





- School-Based (7)

  WIC (2)
- Behavioral Health/Wellness (1)
- Comprehensive Care/Dental (1)
- O Youth Services (1)

## **Income as Percent of Poverty Guidelines**

