

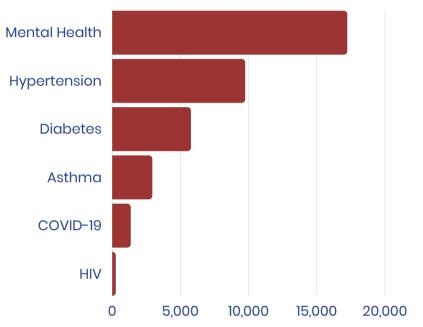
LIFELONG MEDICAL CARE SERVICES AT A GLANCE

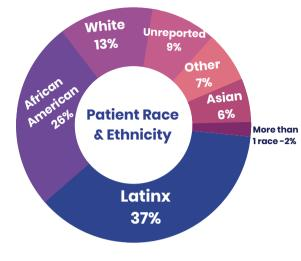
Health Center Patient Demographics

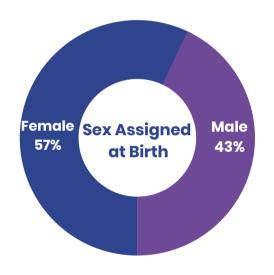
Mission Statement:

LifeLong Medical Care provides high-quality health, dental, and social services to underserved people of all ages; creates models of care for the elderly, people with disabilities and families; and advocates for continuous improvements in the health of our communities.

56,612 Patients Served in 2021







Additional Conditions



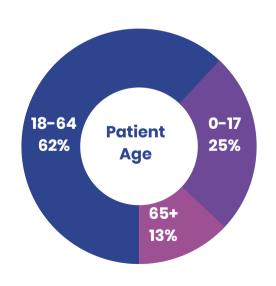
4,554 Substance Use Disorder



2,340 Unhoused Patients



1.424 Prenatal Patients



LlfeLong Medical Care is a member of the Alameda Health Consortium and Community Health Center Network



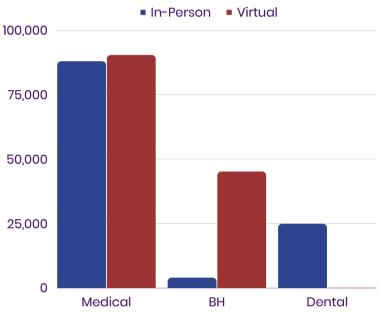
LIFELONG MEDICAL CARE SERVICES AT A GLANCE

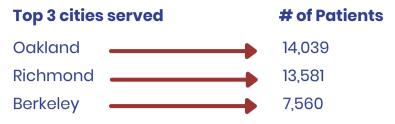
Health Center Patient Demographics

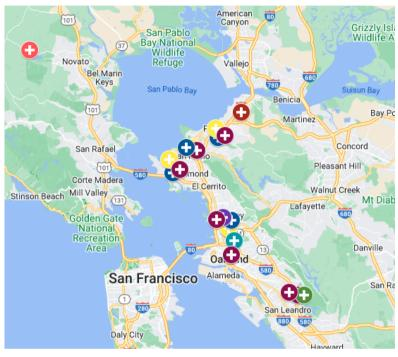
Visits:

In 2021 LifeLong Medical Care provided more than 338,000 patient visits. Many of these visits addressed complex medical and behavioral needs, with patients accessing care an average of 5 visits in the year for a range of services, including: medical, dental, mental health, community health education and other patient services, both in clinic and virtually.

338,388 Patient Visits in 2021







- Comprehensive Care (7)
- Dental (4)
- Turgent Care (4)
- 🚹 Behavioral Health (2)
- Acupuncture (1)
- Addiction Medication/Pediat... (1)
- Behavioral Health/60+ (1)
- Behavioral Health/Addiction (1)
- 🚹 Behavioral Health/Pediatrics (1)

Income as Percent of Poverty Guidelines

