

LA CLÍNICA COMMUNITY HEALTH

Health Center Patient Demographics

90,725 Patients Served in 2018

9,312 - Patients with mental health diagnosis

8,597 - Patients with hypertension

7.370 - Patients with Diabetes

3612 - Patients with Asthma

1,719 - Prenatal patients

1,432 - Patients who are homeless

223 - Patients with HIV

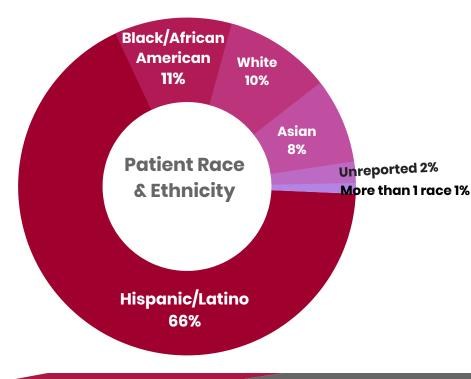
349,174 Patient visits in 2018

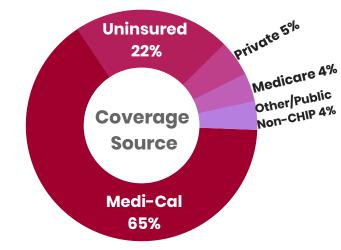
223,456 - Medical visits

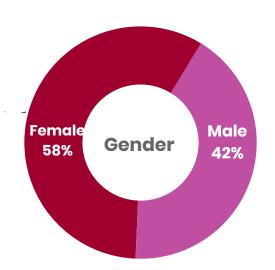
80.760 - Dental visits

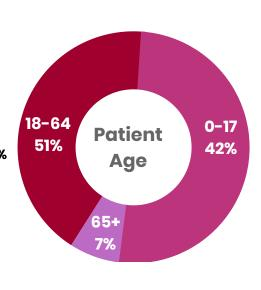
19.212 - Behavioral visits

Top 5 Cities Served	#Patients
Oakland	37,791
Vallejo	14,975
Concord	7,765
Pittsburgh	6,518
San Leandro	3,615









La Clinica Community Health is a member of the Alameda Health Consortium and Community Health Center Network



Visits:

In 2018 La Clínica provided more than 349,000 patient visits. Many of these visits addressed complex medical and behavioral needs, with patients accessing care an average of 4 visits in the year for a range of services, including: medical, dental, mental health, community health education and other patient services.

Mission Statement:

The mission of La Clínica is to improve the quality of life of the diverse communities we serve by providing culturally appropriate, high quality, and accessible health care for all.

The Family of La Clínica Health Sites

La Clínica has multiple health centers, please find a list at www.laclinica.org

LA CLÍNICA COMMUNITY HEALTH

Health Center Patient Demographics

All Clinics in Alameda, and Contra Costa County



- School Health Center
- Comprehensive Care
- Behavioral Health
- Dental

- Health Education
- Optometry
- ₩IC

Close up of Clinics in Oakland, CA

